Disorders of the hand

Congenital anomalies

Failure of formation

ž Hand or digits



Cleft hand

Failure of formation of the middle one or 3 rays

Syndactyly

- Commonest
- Fusion between 2 or > digits
- Rx: surgical separation at age of 1-2 yrs





Polydactyly

- Duplication of digit
- Rx: excision + ligament reconstruction





Camptodactyly

Flexion contracture of PIPJ of little finger

Hand incisions

- Do not cross skin crease
- If have to.....never at 90°
- 45°

Volkmann's contracture

■ Due to compartment syndrome

■ DDx : claw-hand deformity

• Rx: tendon lengthening



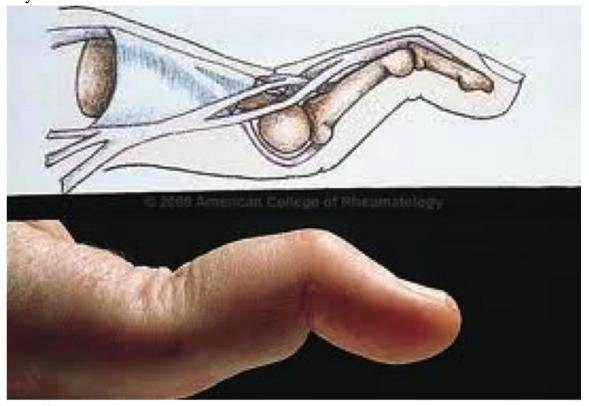
Boutonnière deformity

- Due to rupture or stretching of central slip
- Trauma
- RA
- Rx: repair



Swan-neck deformity

- Trauma
- RA
- Ligament laxity
- Mallet finger
- Paralysis of FDS



Rx: splint

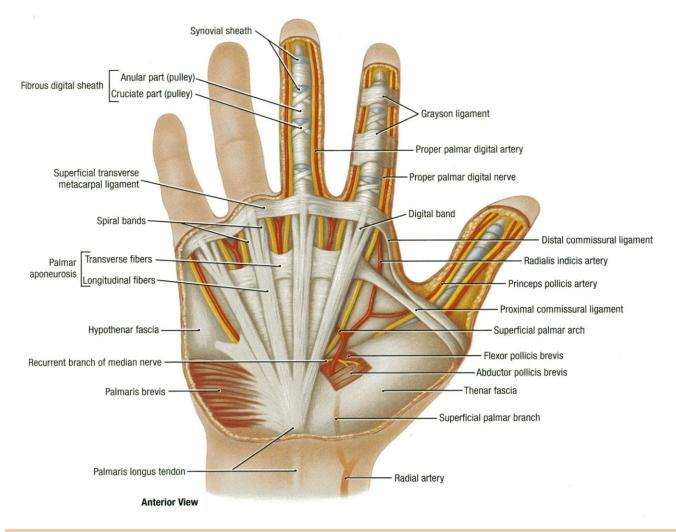
• surgery: partial release of central slip

Trigger finger

- Due to stenosing tenosynovitis
- Local trauma
- RA
- DM
- Rx : local steroid
 - o surgical release

Dupuytren's contracture

Pathology: proliferation of myofibroblasts in palmar aponeurosis

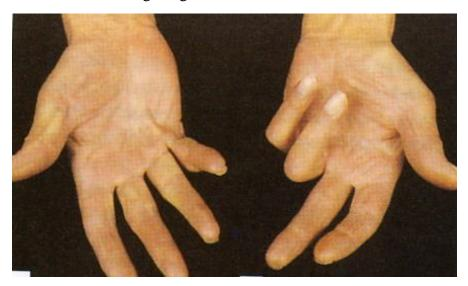


Associations

- Family hx
- Anglo-saxon
- DM
- Alcoholic cirrhosis
- Smoking

C/F

- Middle aged
- Male
- Nodular thickening of the palm
- Flexion contracture of the little and ring fingers



Rx

- Surgical excision
- Recurrence is common

Mubark A. Wilkins